# BONUS DAILY DENDRITE CHALLENGES

a digital resource for critical thinking

Includes 25 bonus challenges!






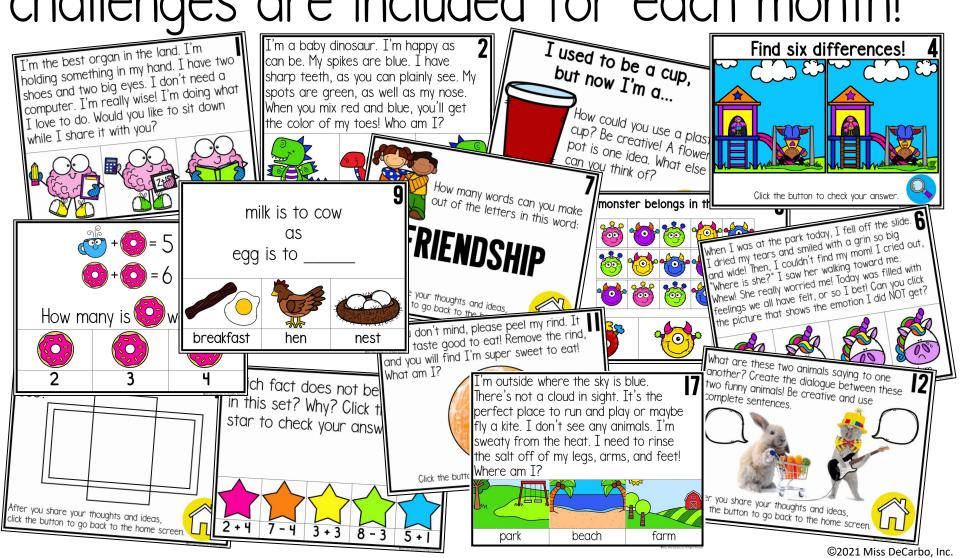


### PAPERLESS, QUICK, AND FUN!

- 1) Open the slideshow or the PDF file.
- 2) Click on a brain-teaser.
- 3) Think, share, and grow new dendrites!




A variety of 25 brain teasers, problems, logical thinking questions, and open-ended challenges are included for each month!



#### SELF-CHECKING AND INTERACTIVE


Challenges include a clickable self-checking feature!


I'm the best organ in the land. I'm holding something in my hand. I have two shoes and two big eyes. I don't need a computer. I'm really wise! I'm doing what I love to do. Would you like to sit down while I share it with you?







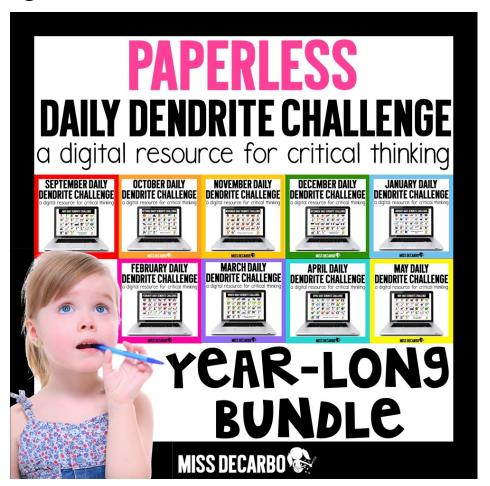




#### THIS RESOURCE IS A 25-DAY BONUS PACK

It is not included in the bundle shown below! This bonus pack is ideal for teachers who want extra or additional daily challenges for their classroom!

To purchase the bundle, click here or on the image to the right to learn more!



## IDEAS FOR USE

- morning circle
- before dismissal
- before or after lunch
- as an "exit" challenge each day
- as a "wake-up" challenge each day
- centers
- computer time
- transitions
- a warm-up or exit for small groups



#### **ABOUT THIS RESOURCE**

Thank you for choosing the Daily Dendrite Challenge! This is a fully digital and paperless resource for primary critical thinkers. Our students are not born with the ability to think critically. As educators, we must foster this type of thinking with the experiences, activities, discussions, and instruction we provide to our students. This resource was designed as a fun and engaging way for students to practice thinking creatively and critically. Furthermore, problem-solving, persistence, and an ability to see situations from different viewpoints are essential skills students need to develop.

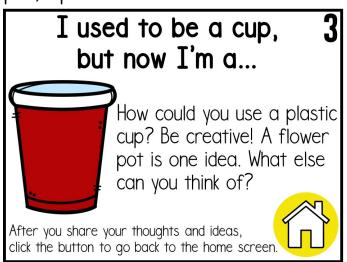
The brain teasers provided in each month's Daily Dendrite Challenge vary from day to day. These teasers were created to help your students practice thinking critically, logically, creatively, and "out-of-the-box!" At times, you, as the educator, may need to provide assistance or facilitation in completing the brain teaser. You may also wish to provide a "think-aloud" to help students comprehend or work their way through the brain teaser. How much assistance you provide your students should be at your own discretion. The degree of assistance provided by the teacher may depend upon the grade level, classroom, students, goals, uses, time of the year, and individual needs.

Each month is designed around a theme, season, or holiday. In the future, additional Dendrite Challenges that are more general and not seasonal may be created by the author. However, at this time, the monthly resources are not editable or available for customization unless in the event of a technical error by the author. Thank you for your understanding. We hope you enjoy this critical thinking resource!

#### WHAT YOU NEED

To use the slideshow file, you will need a device that has Microsoft PowerPoint installed. The PDF file can also be used, as it contains clickable links. Sometimes, the text formatting can appear to be "off" when the slideshow file is used on a Mac. If this should happen, simply use the PDF file on your Mac device. The PDF file will work in the same way the slideshow does. As with all digital resources, you will want to ensure your computer and your Adobe is up-to-date.

Due to the digital nature of this resource, there is no worksheet or printable provided with this resource. If you wish to have your students show their work or thinking, I recommend having the students use individual whiteboards with a dry-erase marker. You could also have the students record their thinking into journals, notebooks, or on blank paper. An example of a brain teaser that you will want students to have workspace for is shown below. You can see that there could be multiple, open-ended answers for this brain teaser.



#### **CLIP ART & FONT CREDITS:**

This resource would not be made possible without the wonderful clip art and font artists featured below. Visit an artist's shop by clicking on his or her logo below.





Stock photography: www.shutterstock.com

Click here to read additional information for the teacher.



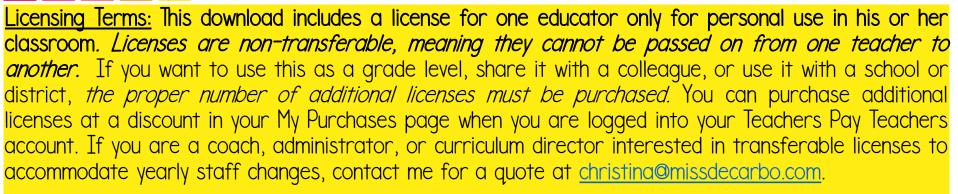
for choosing a Miss DeCarbo™ educational resource



### CONNECT WITH ME



#### TERMS OF USE:



Copyright Terms: Every page of this document is copyrighted. This resource may not be uploaded to the internet in any form, including classroom/personal websites or blogs, and district or shared servers that those who did not purchase an additional license could access. Uploading the file to the internet is a direct violation of copyright.